

# Social Media Automation & Management Tools for Crypto Brokers: A Stepby-Step Guide

In the fast-paced world of cryptocurrency trading, maintaining an active social media presence is crucial for brokers. Social media automation and management tools help streamline operations, ensuring consistent engagement without manual effort. This guide covers essential tools and how crypto brokers can leverage them efficiently.

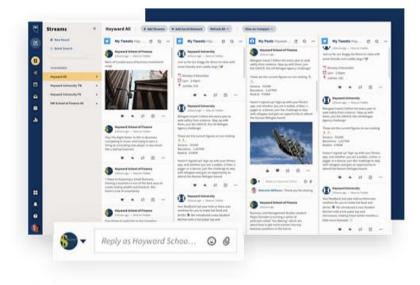
## Why Crypto Brokers Need Social Media Automation?

- **24/7 Engagement:** The crypto market operates round the clock, requiring a constant social media presence.
- Brand Awareness & Trust: Regular posting establishes credibility.
- Lead Generation & Conversions: Attract potential traders and investors.
- Community Management: Monitor comments, messages, and trends.
- **Data-Driven Decisions:** Track engagement, clicks, and audience behavior.

## **Top Social Media Automation & Management Tools**

#### 1. Hootsuite

A popular tool allowing scheduling, monitoring, and analytics for multiple platforms.





## How to Use Hootsuite for Crypto Brokers?

- 1. Sign Up & Connect Accounts
  - Go to <u>Hootsuite</u> and sign up.
  - Connect your social media accounts (Twitter, Facebook, LinkedIn, Instagram, etc.).

	Control Action of the second s	Some viy s to bergo ga with strate comparition acrossly, and man treatment by you.	
. 🔊	Manage accounts and teams     Administery year social restories, bases, and organizations     Install Hootsuite apps     Ford or analogy apps to increme your productivity in     inscription		
å	💿 Sign out		8

#### 2. Schedule Posts

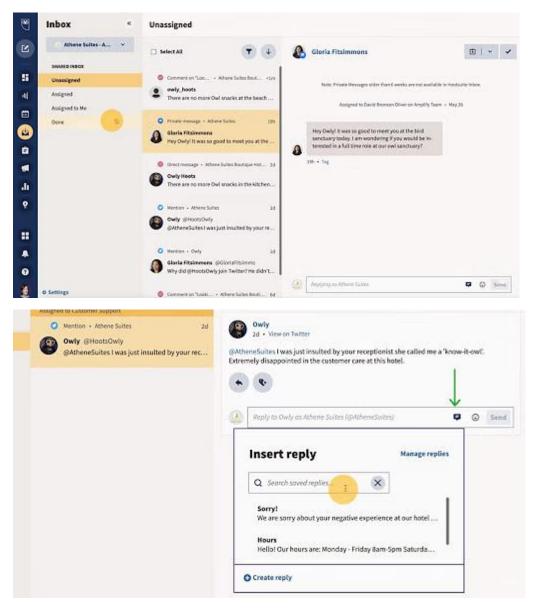
- Click on "New Post" and select the social channels.
- $\circ$   $\;$  Write content, add images, hashtags, and schedule for a later time.
- Example: Schedule Bitcoin price updates daily at 9 AM.

wly_hoots			anulu hante		and the second s
			Schedule post		
	0	1	January 13 2022		
ram mentions will be hed to instagram	linked when the past is Open media library		Recommended times () (GMT-5) America/Toronto		
14740283-yGCw Source: PhotoEdi Size: 195k8			Manuelly set time	1	
Sit image	Create alt text				
ct files to upload	Browse your media	L	Done		
	Publish directly	7	Thu, Jan 13 (S:00PM - 7:00PM)	Schedule (2)	



#### 3. Monitor Engagement

- o Use the "Streams" feature to monitor comments and mentions in real time.
- Respond to queries and engage with the audience.





## 4. Analytics & Reports

- Navigate to "Analytics" for engagement, follower growth, and reach data.
- Adjust content strategy based on insights.



## 2. Buffer

A simple and effective scheduling tool for posting across social media platforms.

#### Steps to Automate Crypto Content with Buffer

#### 1. Create an Account & Link Social Profiles

- Visit <u>Buffer</u> and sign up.
- Connect Twitter, Facebook, Instagram, and LinkedIn.

	000	98,327 14%
27		90,327 ▲ 1470
Grow your audience	Build your Start Page	Analyze your content
Schedule posts to build your audience	Create a simple page for your business	Analyze your content with one click
Connect Channels	Create a Start Page	Start a 14-day Free Trial
		No credit card required



		innel where you wish to grow You can always add one later		
YouTube Channel	Mastodon Profile	Facebook Page or Group	Instagram Business or Creator accounts	Twitter / X Profile
Linkedin Page or Profile	Start Page Simple, powerful link-in-bio with embedded status uddates	<b>TikTok</b> Business Account	Google Business Profile Business Account	Pinterest Profile

## 2. Content Scheduling

- Click "Create Post", add images, and write captions.
- Choose the time slots for posting.
- Example: Schedule crypto news updates every 4 hours.

neral Posti	ing Schedule					
ur posting s	chedule for Unw	vinnable				
nezone				Stop all pos	sts from being sent on th	nis channel? <u>Learn mo</u>
ew York City, NY -	United State:					Pause Queue
l a new posting	Alizza a					
a new posting						
very Day 🗸 C		52 C PM	Add Post	ng Time		
very Day 🗸 C		52 ↓ PM	Add Post	ng Time		
very Day V	Choose times 04		Add Post	ng Time	Clear	all Posting Times
	Choose times 04		🗘 Add Post	ng Time	Clear	all Posting Times
osting times Monday	Contraction Contra	Wednesday	Thursday	Friday	Saturday	Sunday
osting times	choose times 04					
osting times Monday	Contraction Contra	Wednesday	Thursday	Friday	Saturday	Sunday
Monday On	Contractions times 04	Wednesday On <b>O</b>	Thursday On <b>C</b>	Friday On <b>C</b>	Saturday On <b>(</b> )	Sunday On



## 3. Analyze Performance

- Click on "Analytics" to check audience engagement.
- Optimize post timings and content accordingly.

Recent reports			Date rang	e
20 unwinnable			л 77%	7.4%
🚱 unwinnable		a 1%	7 288%	a 152%
Unwinnable			× 44%	¥62%
Social channels overvie Profiles	w	Followers	Impressions	Engagement rate
🛈 a day ago	🛇 a day ago	🔿 4 days ago	⊙ 4 days ago	O 4 days age
Eng. Rate	Eng. Rate	Eng. Rate	Eng. Rate	Eng. Rate
Reach	Reach	Reach	Reach	Reach
			"Famine offers both a pressure valve for existential angst and a	ICVMI: "Aggretauko is about a woman who starts out as a passive
unwinnable     Entre Out As A Assort Worker, BU     MALTER THAT & YOU WANT SOMETHING	unwinnable	() Unwinnable	() Unwinnable	💥 unwinnable
ecent posts				Ŀ
ou're all set up but how to rovided or find more at Bui	take it further? Cycle through usef ffer Library.	ul articles we've		fficial) Holiday of 2024 H
ooking to succeed at s				our Social Media Content alendar and Ideas List for very Official (and Non- fficial) Holiday of 2024
> 0.0%	102	a Impressions	Total Engagemen # 243%	
fotal Audience				
otals				4

#### 3. SocialBee

A powerful automation tool for categorizing and repurposing content.

## Automating Crypto Content on SocialBee

- 1. Sign Up & Connect Profiles
  - Visit <u>SocialBee</u> and register.
  - Link Facebook, Twitter, LinkedIn, Instagram.



	ocialBee			
vebpros::«	EN	G -		
-				
mail				
assword *				
	Ø Gene	rate		
ame *		_		
First name	Last name			
	lse and that WebPros will pro i in its internal systems acco ilicy *			
WebPros may provide me offers in accordance to the	with newsletters and individe WebPros Privacy Policy.	Jal		
I may revoke this consent communication received				
Create	account			
Already have a	in account? Log in			
ebPros International GmbH w	ill process your data to servi	ce vour		
	e with its Privacy Policy.			
		Add Post		ह 🕹 🖨
26/225	6	Ø	6 New	0
Connect a new account	Facebook + Profile	Instagram + Profile	Threads + Profile	Pinterest + Profile
	+ Page	+ Business		
Add more social accounts to	in	8	<b>(2)</b>	Ð
Add more social accounts to increase your online performance.			Google Business Profile	TikTok
increase your online	LinkedIn	X (Twitter)		
increase your online	LinkedIn + Profile	X (Twitter) + Profile	+ Location	+ Profile
increase your online	LinkedIn		+Location	+ Profile
increase your online	Linkedin + Profile + Company > YouTube	+ Profile	+ Location	+ Profile
increase your online	Linkedin + Profile + Company	+ Profile	+Location	+ Profile

## 2. Content Categorization

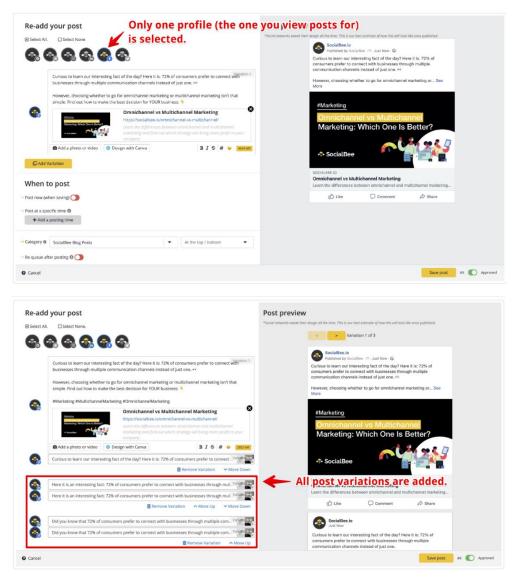
- Create categories like "Market Updates", "Crypto Tips", "Memes".
- Schedule each category separately.



÷	SocialBee ~			Add Post				چ 🛱	SocialBe SocialBe
C	Content	Your content ca	Your content categories					+ Crea	ate Category
12	Categories	Content is king! And you'll	feel the same once you star	t adding it to your c	ategories.		~		
	# Hashtag Collection			0		ā			â
	Import CSV		Content without a category ontent that hasn't been saved in a category industry expertise shared natively, without se			Product Spotlight Posts about SB (existing & new features + conc.)			
	Import Links				9 - 19 - 19 - 19 - 19 - 19 - 19 - 19 -	Active 💽			Active 🚺
	🖼 Import Media	Add some approved posts	to this category.						
Ы	∋ RSS	4	ß	Posts for			Posts for	<b>7 7 7</b> 1	
•	Pocket	View Posts (0 posts)	Bulk Editor	View Posts	Category	Bulk Editor	View Posts	Category	Bulk Editor
130	泰 Zapier			(18 posts)			(4 posts)	xoogor y	

#### 3. Automate & Recycle Content

• Set rules to republish evergreen content.





## 4. Monitor Analytics

• Adjust strategies based on engagement reports.

÷	SocialBee ~		Add Post		P 🗘 春 Andreea Banu SocialBee
	Analytics See here how your social profile has been	performing and growing.	Last 3 months	* Soc	ial Profiles: in SocialBee v
		t Analytics 🕼 Insights	ී Post History	E Export	
j	내 LinkedIn Growth How has your profile evolved through time	e? Hopefully those numbers are going up,	up, to the right.		
ġ	Posts 0	Organization Growth	Page Engagement <b>()</b>	Post Engagement 0	Reach 🛛

For each metric you're getting in SocialBee, there is an icon  $(\dot{\mathbf{i}})$  in the top-right side of each box.

÷	SocialBee ~		Add Post	
2	Analytics See here how your social profile has be	en performing and growing.	Last month	
	Page Analytics	Post Analytics	්) Post History	🖾 Exp
	How has your pressee evolved through t	ime? Hopefully those numbers are going t	up, up, to the right.	
	Posts 🕄	Page Growth 1	Page Engagement	Post
.ht	18.00	8 № 14.29% growth from the previous	<b>4.57%</b>	<b>5.</b>
	similar period	similar period	similar period	simila

If you hover over the icon, you'll be able to learn more about the data you're getting.



## **Best Practices for Crypto Social Media Automation**

- Maintain Authenticity: Don't rely solely on automation; engage manually too.
- Stay Compliant: Follow regulatory guidelines.
- Use Hashtags Wisely: Improve discoverability (e.g., #CryptoTrading, #Bitcoin).
- Monitor & Adjust: Continuously optimize content strategy.

## Conclusion

Social media automation is a game-changer for crypto brokers. By using tools like Hootsuite, Buffer, Sprout Social, SocialBee, and Zapier, brokers can enhance their online presence, increase engagement, and attract potential traders efficiently. Implement these strategies today to streamline your social media management!